RTU	?
RADIO	?
CHARGER VOLTS	120 A.C.
CHARGER AMPS	5
HEATER VOLTS	125
HEATER WATTS	63
SCHEMATIC	C128B996
WIRING DIAGRAM	C132B???

ITEM	DESCRIPTION	STYLE No.	G01
H01	MAIN ASSEMBLY	C132D005G01	1
H02	CONTROL MODULE ASS'Y	C128A150G05	1
H03	POWER MODULE ASS'Y	C128A151G04	1
H04	ACCESS PLATE/ASS'Y	C413A043H01	1
H05	RTU/MTG. ASSEMBLY	C401B003H01	1
H06	MOTOR GEARBOX ASS'Y	C132B003G0X	REF

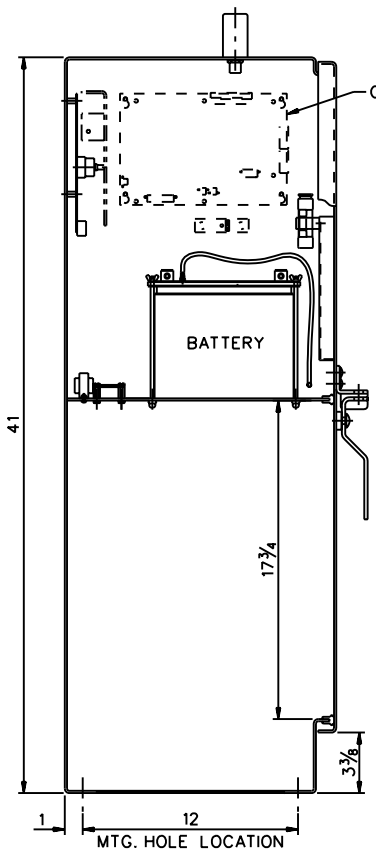

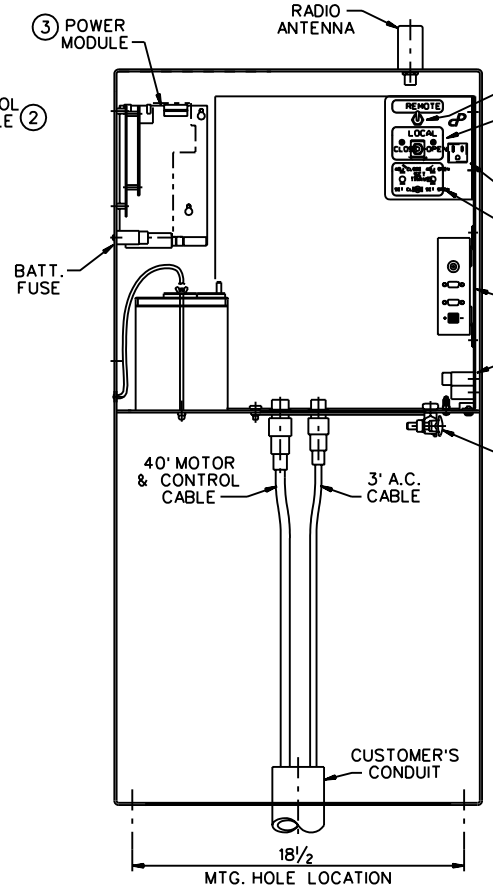

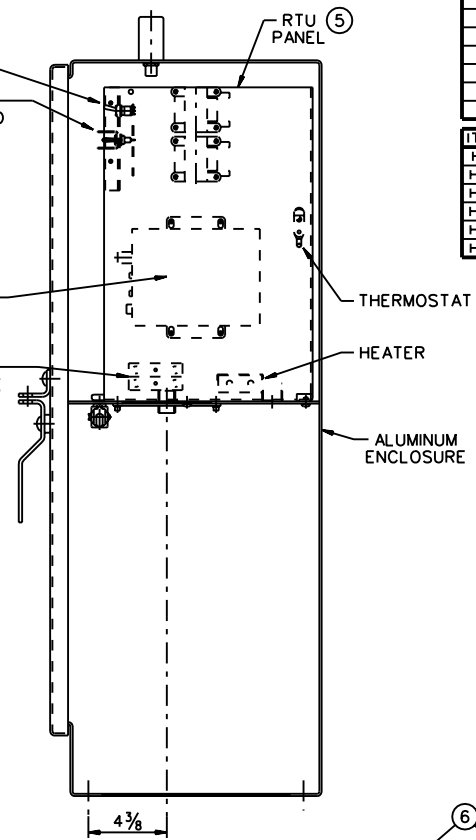

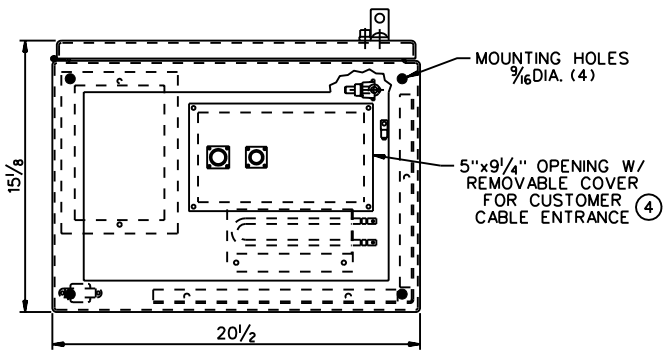

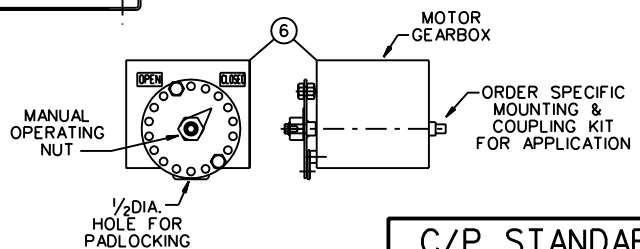

C/P STANDARD

REVISION

REV	Cleaveland/Price, Inc. 14000 Route 993 : Trafford, PA. 15085			
-				
CODE A AA	DRAWN: CS	CHECKED: CMC	DATE: 06/07/02	SCALE: PROPORTIONAL
	TYPE UAD - VER3 OUTLINE / ASSEMBLY			DWG NO. CB32AA01